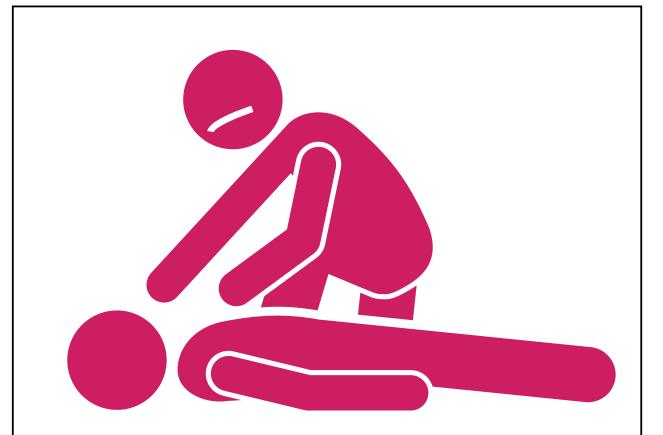
# HOW TO USE NARCAN NASAL **SPRAY FOR AN OPIOID OVERDOSE**





## Look for Signs

- Not responding
- Slow or not breathing
- Blue lips and nails
- Cold or clammy skin



### **Check for Alertness**

- Shake them & shout to wake them up.
- Grind your knuckles into their chest bone for 5-10 seconds.

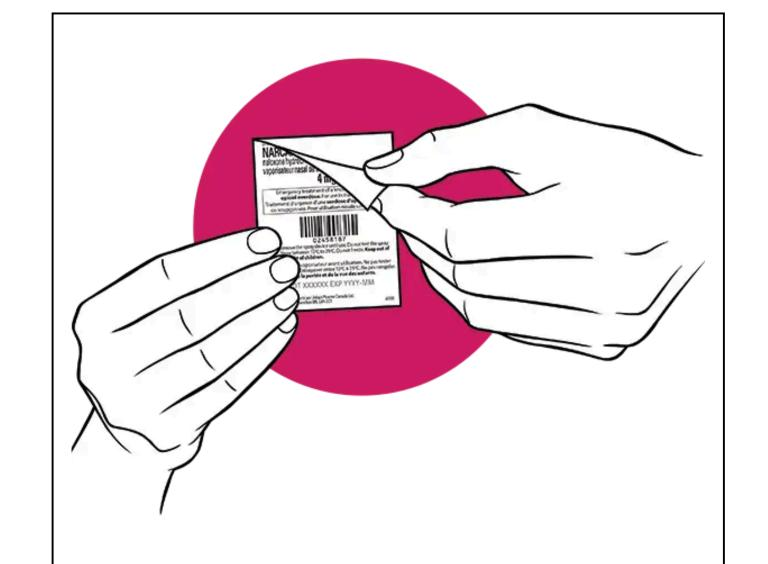


### **No Response?**

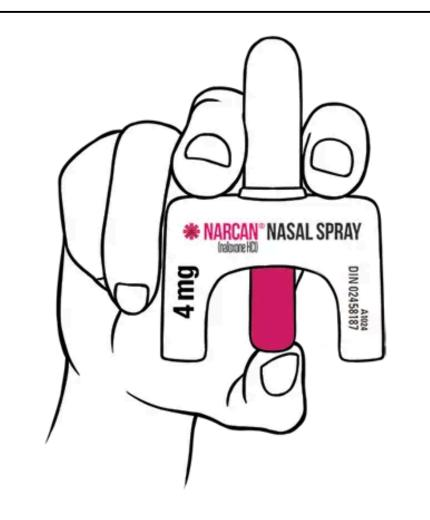
- Call 911 and Public Safety.
- Stetson University's Medical Amnesty Policy.

#### Tiny pupils


## HOW TO GIVE NARCAN NASAL SPRAY



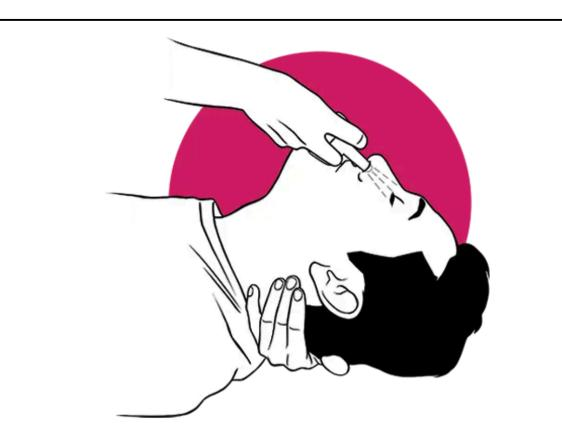
 Take Narcan nasal spray out of box and peel back tab with the circle to open.



 Hold the Narcan nasal spray with your thumb on the bottom of the plunger and your first and middle fingers on either side of the nozzle.



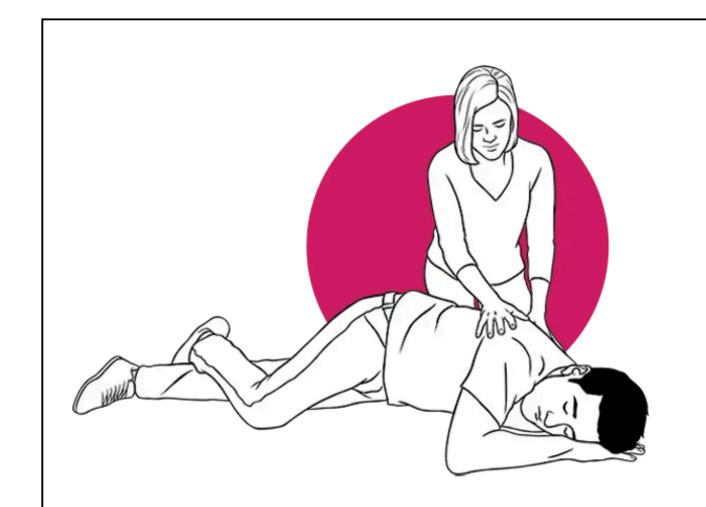
• Tilt the person's head back and provide support under the neck with your hand.



- Gently insert the tip of the nozzle into one nostril, until your fingers on either side of the nozzle are against the bottom of the person's nose.
- Press the plunger firmly to give the dose. Remove the Narcan nasal spray from the nostril after giving the dose.

# mins

- Wait and watch the person closely.
- If the person does not respond in 2-mins, repeat the steps and give the second dose of Narcan nasal spray.



- Call 911 right away, if you have not done so already.
- Roll the person on their side and place them in the recovery position.